Atomic Absorption and Emission

TARGET: I can explain how energy is absorbed or released when electrons move from one energy level to another

ABSORPTION

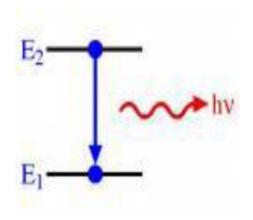
 If you give an atom energy the electron can go up to a higher energy level



EMISSION

 After putting energy into an atom and raising an electron to a higher level, it wants to fall back down to a lower

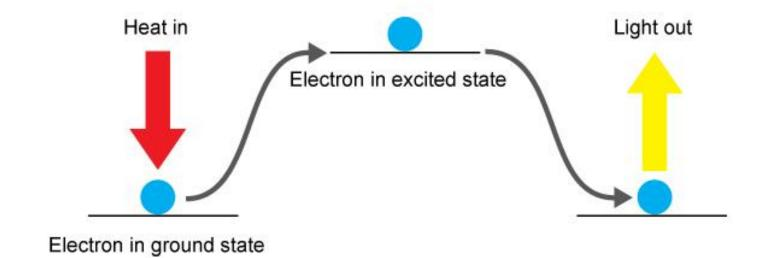
energy level.



(hv = energy)

Energy given off during emission:

- When energy is released during emission it can sometimes be seen as <u>LIGHT</u>.
- The energy and color of this light will change based on which element it is.
 - The amount of energy is different because the energy difference between different energy levels is not exactly the same for every level or every element.



ADD TO IT

ADD TO IT

Flame Tests

Compounds containing lithium, sodium, potassium, calcium, and barium ions can be recognized by burning the compound and observing the colors produced

The Bunsen Burner

Invented by Robert Bunsen in 1854 at the University of Heidelberg. Used in laboratories all around the world, the design has barely changed since early prototypes.

Flame types

Safety flame

temperature: 300°C

used to show the burner is on



Blue flame

temperature: 500°C

the most commonly used flame



Roaring blue flame temperature: 700°C

a light blue flame appears in the centre



A flame test is a procedure used in chemistry to detect the presence of certain elements, primarily metal ions, based on each element's characteristic emission spectrum.



Copper

(green)



Lithium

(red)



Calcium

(brick red)



Potassium

(violet)



Magnesium

(bright white)




Department for Education



C Crown copyright 2012







Visible spectrum Hydrogen Neon Iron

